

MUNICIPALITY • UMASIPALA • MUNISIPALITEIT

Ward 20 in a nutshell



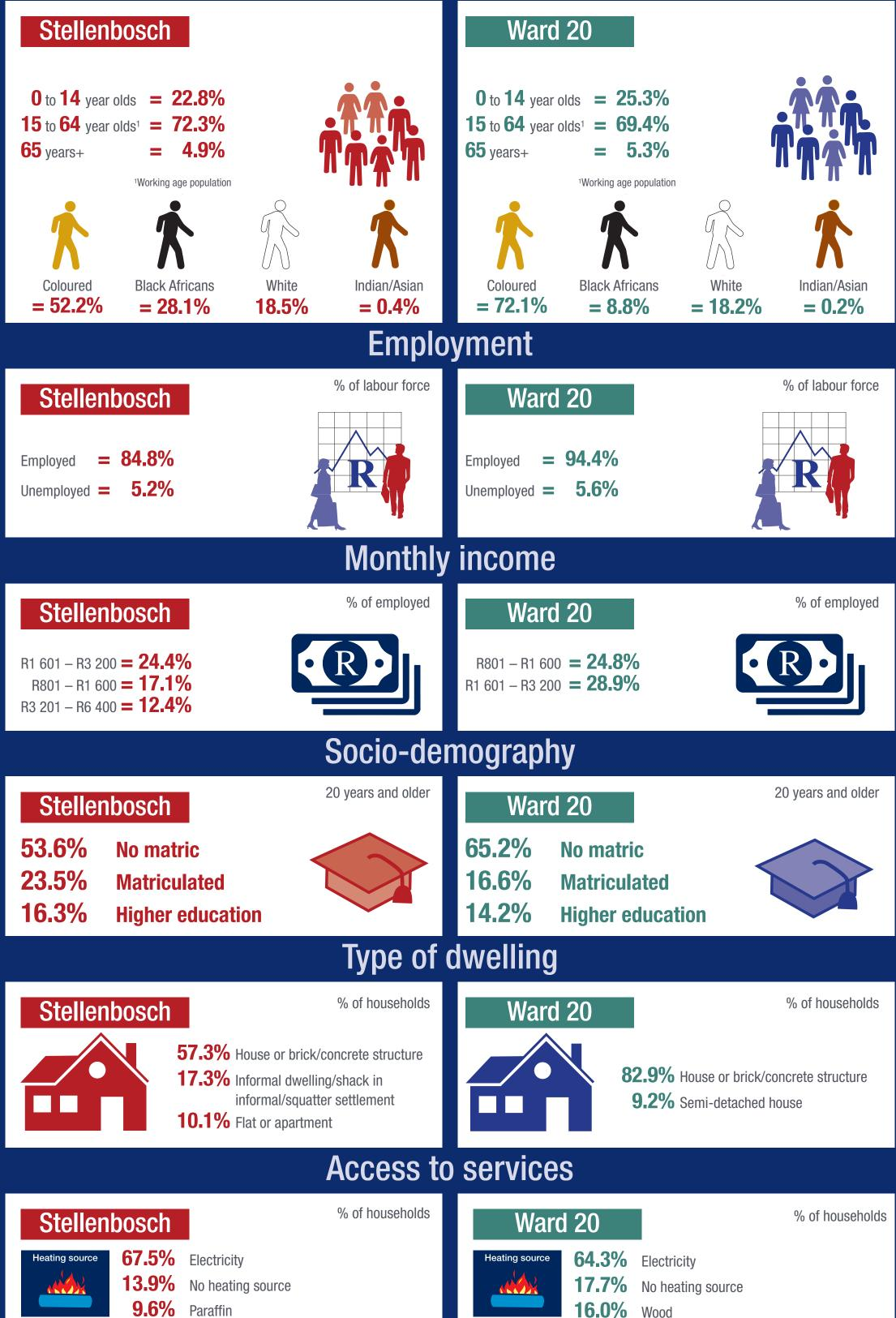
6.2%

Size

Ward 20 in comparision to the Stellenbosch population:

(9 628 of 155 733 or 6.2%)

Demographics



92.9% Electricity

Lighting source

Wood 95.4% Electricity



Lighting source

82.7% Regional/local water scheme 7.8% Borehole

system or septic tank

once a week

Own refuse damp

Flush toilets connected to sewerage

Local authority/private company at least





Toilets Refuse removal

49.5% Regional/local water scheme 41.2% **Borehole**



Flush toilets connected to sewerage system Flush toilet with septic tank

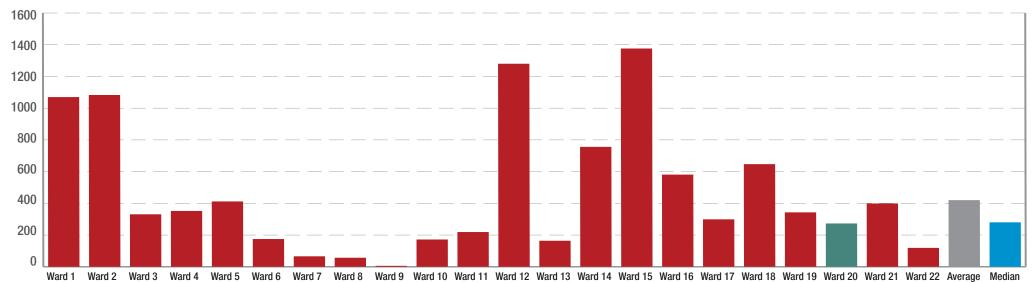
56.9% 22.4%

Local authority/private company at least Own refuse damp

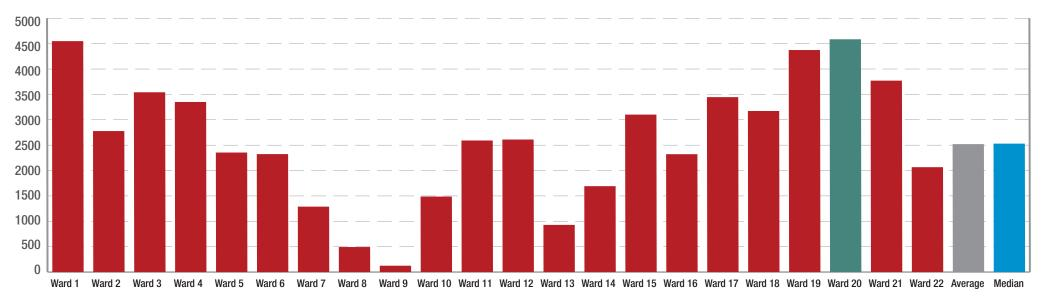
How does Ward 20 compare to other Wards?

Unemployment by ward

4.7%



Employment by ward



Personal monthly income (% of employed) 35.0

Stellenbosch

Ward 20

30.0 25.0



Highest level of education attained (% of 20 years and older)

